Sec 136 – The Impact of Introducing an NHS Place of Safety

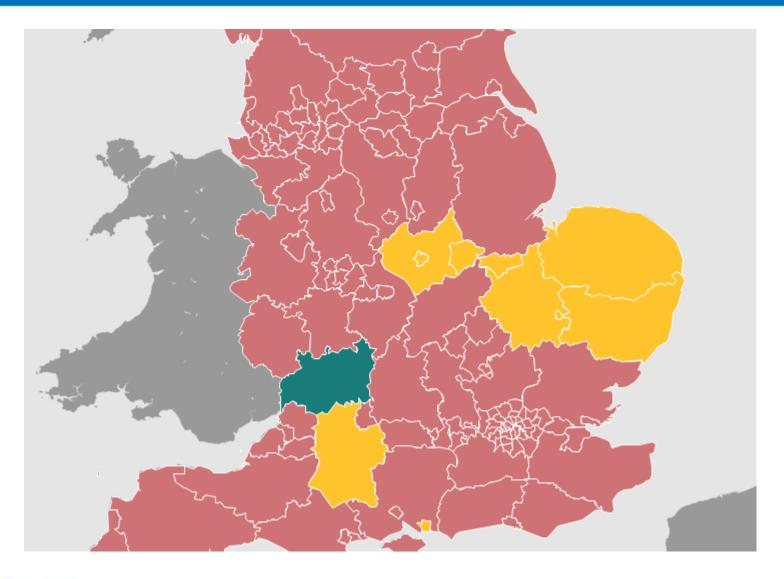
David Pugh Independent Consultant MHA & MCA Dr Jim Laidlaw Consultant Psychiatrist



Content of Presentation

Gloucestershire POS history
 Local research - pre-Maxwell Suite
 The Maxwell Suite Evaluation – 5 years of running a health based POS; 2009-13
 What we have learned

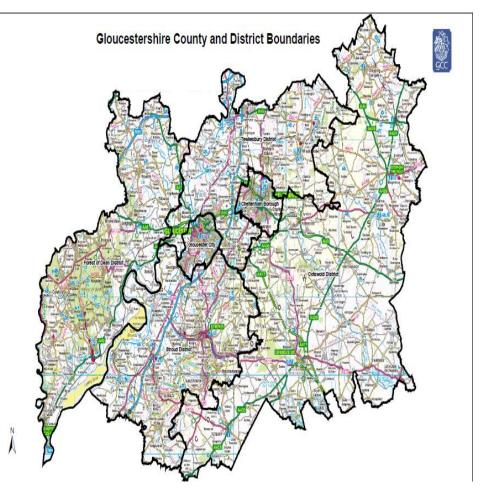






Gloucestershire Characteristics

- Population 605,654
- Numbers of 85+ living alone rising fast
- High quality diverse & historic environment, a rural/urban mix
- BME 4.3% of population, plus 3.1% 'White-other'
- Diverse population extremes of affluence & deprivation
- Life expectancy varies, 84.4 for women in Cotswolds to 78 for men in Gloucester City
- County Council, 6 District Councils & 264 parish/town councils
- 6 MPs







Place of Safety

In the beginning there was Coney Hill Hospital







Place of Safety

Next was there was the police cell





Criteria for a Health POS

- Available 24 hrs a day
- □ Easily accessible from the main population centres
- □ 'Neutral' non-stigmatising setting
- Suitable for rare occasions when there is an extended period of stay
- □ Comfortable and safe
- Adequately staffed with access to extra staff in the case of behavioural disturbance





Place of Safety

Now there is the Maxwell Suite (+ police cell)





Local S136 Research

- 1. Use of Sec 136 in Gloucestershire during 2003-2006 (MSL, 2010)
- 2. Responses of different professional groups to use of S136 in Glos (MSL, 2011)
- 3. Detainee & carer perspective (MSL, 2011)
- 4. Setting up a health based POS in Glos (JPIC 2009)
- 5. Evaluation of a health based POS (Maxwell Suite) in Glos (submitted to MSL 2014)



Key findings on use of Sec 136 in Glos (2002 – 2006)

- An average of 192 detentions a year (176-203), 32.6 per 100k population
- In contrast to other studies BME over-representation only marginal for Afro-Caribbean males, 94% detainees white
- □ 1/3rd admitted

Joined up care

Acts of self harm common (55%) in contrast to acts/threats of violence (28%) Evidence of intoxification low (16%) □ 58% male, 42% female Commonest age range 35-44 yrs Busiest period 18.00 – 24.00 hrs □ 9% repeat detainees

Attitudes & Beliefs of Professional Groups

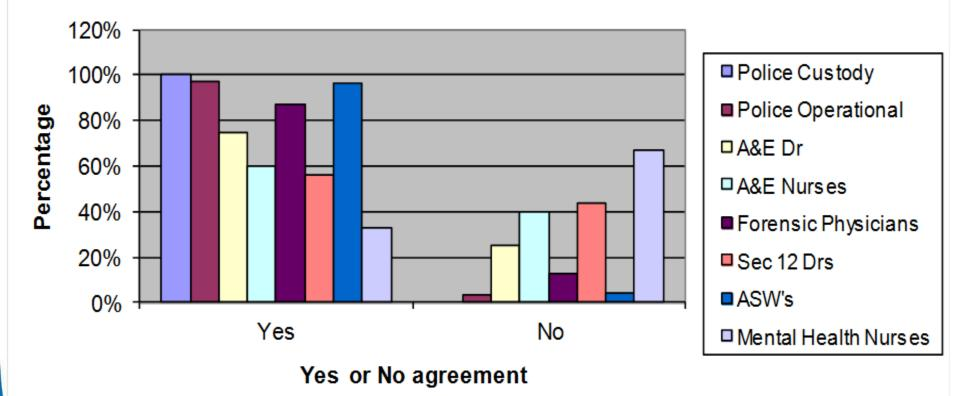
Method: Semi-structured questionnaire to key professional groups, followed up by Focus Groups (response rate of 59% n= 223/378):

Who:

Joined up care

- A&E Drs and Nurses
- Approved Social Workers
- Police Operational Officer & Custody Sergeants
- Section 12 Drs
- Mental Health Nurses
- Forensic Physicians

Do you think there should be an alterntive to the Police Station as the only POS?





More than just a number' – views of S136 detainees

- □ 204 Subjects of 136 between Jan 06 July 07
- □ Total number invited to participate:
 - Detainees: 190
 - Known to MHS: 86 (49%)
 - *N/K to MHS: 104 (51%)*
- Total number interviewed: 18

Joined up care

- Known to MHS: 7
- N/K to MHS: 11
- Total number of carers interviewed: 6
- ❑ Participant characteristics:
 - Gender: 44% male (8) 56% female (10)
 - Age: 22 70 years, highest modal range 41-50 years 40% (n=7)
 - Ethnicity: White British

Detainees' experiences in a cell

Treated as a criminal - 'I was handcuffed and put in a police van and taken straight from the van into the cells. I was terrified.'

Emotional distress - 'Not a nice place to stay, I didn't feel safe, it almost felt like I was being punished for having a mental illness, as if I wasn't allowed to feel depressed..' Lack of attention to medical needs Lack of provision of info to detainees & carers □Vulnerability/risk - 'I was very upset; everyone keeps telling me I am an alcoholic. I don't think I have a mental disorder, but I knew I had a drink problem, I got to the stage where I thought no-one cares about me.'

S136 Detentions in Gloucestershire February 2009 – December 2013

	Total number of Section 136 Detentions	Maxwell Centre as sole POS	Police cells as sole POS	Transfers between POS's
2009*	301	203	54	44
2010	367	257	61	49**
2011	413	291	61	61
2012	386	272	46	68
2013	351	267	31***	53
Total	1818	1290	253	275

Total of 1818 detentions = a mean figure of 31.8 per month(range 12-39)

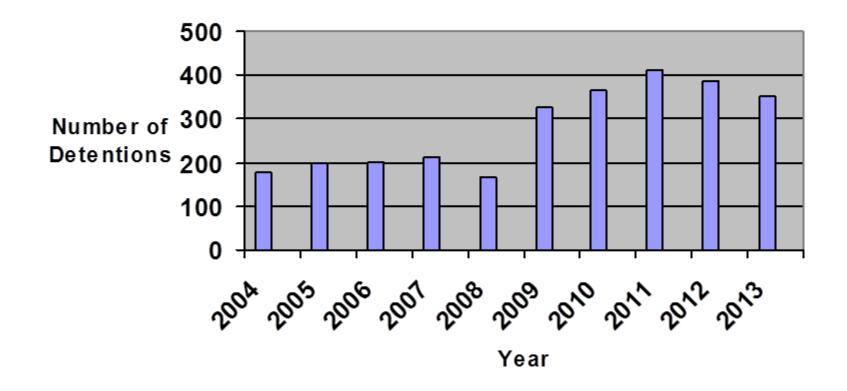
Maxwell Centre alone = 1290, including transfers = 1565

Total passing through police cells = 528

* 11 months data
** 11 months data for this figure (49)
*** 11 mths data (missing January)



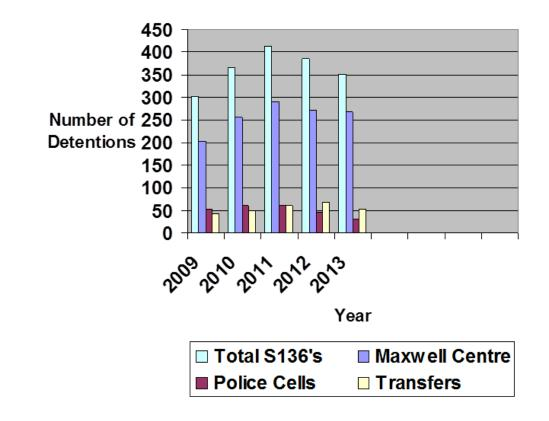
S136 Detentions





S136 detentions per year in Gloucestershire 2009-2013 by POS and including transfers

S136 Detentions





Why the 60% increase?

1) A reflection of national trends?

2) Social & political factors – reduced tolerance of odd or risky behaviour in public?

3) The opening of the Maxwell Suite?

Joined up care

POS Detentions & Transfers 2009 - 2013

	2009	2010	2011	2012	2013
Maxwell Centre	82.1%	83.3%	85.2%	96.9%	91.2%
Police Cells	32.6%	30.0%	29.5%	29.6%	23.9%
Transfers	14.6%	13.4%	14.8%	17.6%	15.1%



Local S136 Policy on use of Police Cells

Unmanageably violent or may become so, or

□No NHS POS is available (e.g. Centre is full), or

Where the person concerned is under the influence of alcohol or drugs to the extent that they are not fit for assessment



Key Demographic & Detention Data

□ 55.3% male

Joined up care

- Age range under 16 yrs over 65 with most frequent age band 35-44 yrs (21.1%)
 - 6.3% under 18 & 1.3% under 16 yrs
 - □ 3.4% over 65 yrs
- Marginal overrepresentation of Black/African/Caribbean/Bla ck British (1.7% vs 0.9%)

- Mean duration of detention 4.4 hrs with mean time in Maxwell Suite 3.9 hrs
- 42.4 % detained 'out of hours' between 17.00 – 09.00 & 27.4% at wk end
- 28.2% admitted to hospital 14.2 % informally
- □ 57.1 % discharged with no follow up

Repeat Detainees 2014 (3mths)

- 94 detentions in the 1st
 3 mths of 2014 with 20 previously detained:
 - 10 once

Joined up care

- 7 three times
- 4 more than 6
 times & all known
 to services

So, 31% of the 94
 detentions created by 4
 detainees with more than 6
 detentions each

- Only 20% of the 20 were male
- All seven detained more than 3 times were female with a diagnosis of PD

Outcomes

- Whilst number of S136 rises the % further detained is falling
- □Glos: 28% admitted to hospital; 14.2% informal & 13.9% under MHA
- 42.9% required hospital care or follow-up so over 50% did not require specialist MH intervention
- Ethical issue of deprivation of liberty + use of scarce MH resources?



Other Issues

- Young People
- MCA
- Conveying
- Staffing



What have we learned?

- Emphasis on research & evidence based practice
- Put subjects of S136 at centre
- Engage commissioners
- Develop key stakeholder allies
- CJS/Health & Social Care Forum
- Monitor/review
- Persistence!

Thank you for listening

